

W005M THRU W10M

## SINGLE-PHASE GLASS PASSIVATED SILICON BRIDGE RECTIFIER

### VOLTAGE RANGE 50 to 1000 Volts CURRENT 1.5 Amperes

#### **FEATURES**

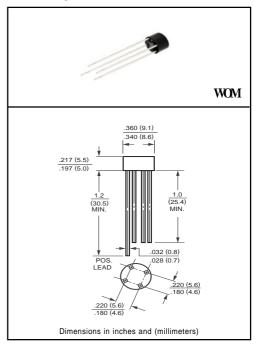
- \* High reverse voltage to 1000V
- \* Surge overload ratings to 50 amperes peak
- \* Good for printed circuit board assembly
- \* Mounting position: Any
- \* Weight: 1.20 grams

#### **MECHANICAL DATA**

- \* UL listed the recognized component directory, file #E94233
- \* Epoxy: Device has UL flammability classification 94V-O

#### MAXIMUM RATINGS AND ELECTRICAL CHARACTERISTICS

Ratings at 25 °C ambient temperature unless otherwise specified. Single phase, half wave, 60 Hz, resistive or inductive load. For capacitive load, derate current by 20%.



#### MAXIMUM RATINGS (At TA = 25°C unless otherwise noted)

RATINGS	SYMBOL	W005M	W01M	W02M	W04M	W06M	W08M	W10M	UNITS
Maximum Recurrent Peak Reverse Voltage	VRRM	50	100	200	400	600	800	1000	Volts
Maximum RMS Bridge Input Voltage	VRMS	35	70	140	280	420	560	700	Volts
Maximum DC Blocking Voltage	VDC	50	100	200	400	600	800	1000	Volts
Maximum Average Forward Rectified Output Current at TA = 25°C	lo	1.5							Amps
Peak Forward Surge Current 8.3 ms single half sine-wave	IESM 50							Amps	
superimposed on rated load (JEDEC method)	IFSM	30							
Typical Thermal Resistance	RθJA	40							°C/W
	RθJC	22							
Operating Temperature Range	TJ	-55 to + 150						٥C	
Storage Temperature Range	Тѕтс	-55 to + 150							۰C

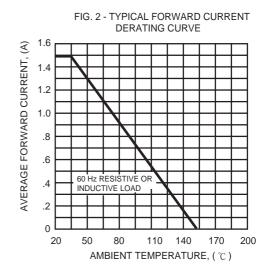
#### ELECTRICAL CHARACTERISTICS (At TA = 25°C unless otherwise noted)

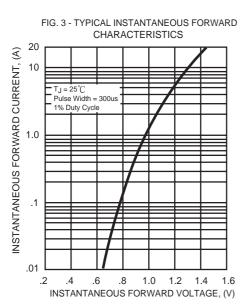
CHARACTERISTICS		SYMBOL	W005M	W01M	W02M	W04M	W06M	W08M	W10M	UNITS
Maximum Forward Voltage Drop per element at 1.0A DC		VF	1.0							Volts
Maximum Reverse Current at Rated	@TA = 25°C	- Ir	5.0							uAmps
DC Blocking Voltage per element	@Ta = 100°C		1							mAmps

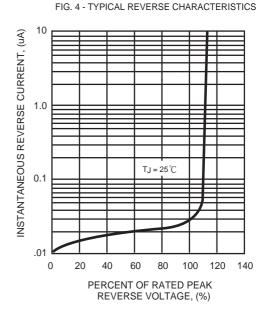
Note: "Fully ROHS compliant", "100% Sn plating (Pb-free)".

## RATING AND CHARACTERISTIC CURVES ( W005M THRU W10M )

FIG. 1 - MAXIMUM NON-REPETITIVE FORWARD SURGE CURRENT 50 PEAK FORWARD SURGE CURRENT, (A) 8.3ms Single Half Sine 40 (JEDED Method) 30 20 10 0 1 2 6 8 1 0 20 40 60 NUMBER OF CYCLES AT 60Hz







# **Mouser Electronics**

**Authorized Distributor** 

Click to View Pricing, Inventory, Delivery & Lifecycle Information:

## Rectron:

W01M W06M W08M W04M W10M W005M